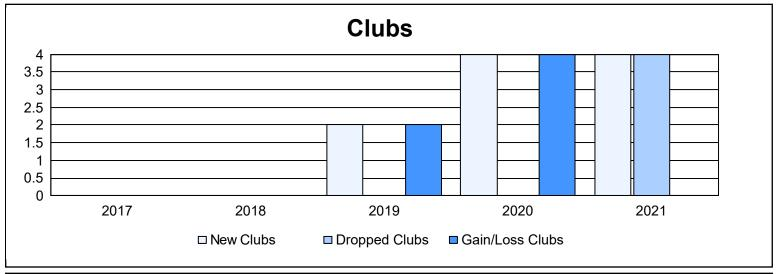
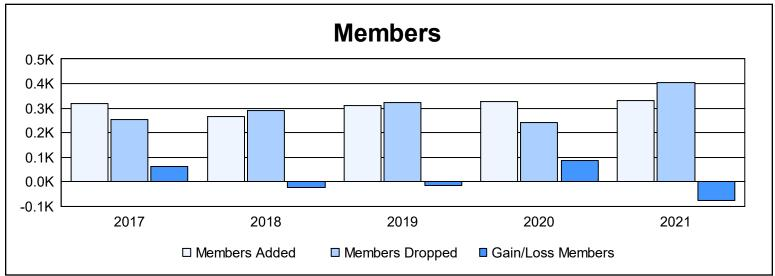
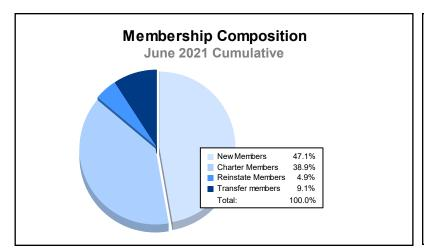
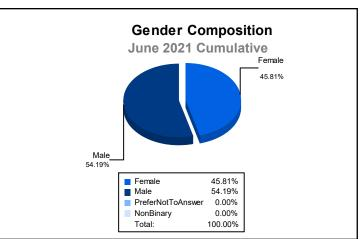
District 21 N As of June 2021 Cumulative

Year	New Clubs	Dropped Clubs	Gain/ Loss Clubs	New Members	Charter Members	Reinstate Members	Transfer Members	Total Member Added	Total Members Dropped	Gain/ Loss Members
2016-2017	0	0	0	278	8	15	16	317	254	63
2017-2018	0	0	0	215	6	26	17	264	289	-25
2018-2019	2	0	2	222	46	30	11	309	323	-14
2019-2020	4	0	4	138	147	4	36	325	240	85
2020-2021	4	4	0	155	128	16	30	329	406	-77
Average	2	1	1	202	67	18	22	309	302	6









MBR0065 Page 2 of 2 10/7/2021 5:23:00AM